

F.N.B. CORPORATION

WELCOME

2007 FBR CAPITAL MARKETS INVESTOR CONFERENCE

NEW YORK CITY

NOVEMBER 27-28, 2007



DISCLOSURES

FORWARD-LOOKING STATEMENTS

Certain statements in this presentation, including, without limitation, statements as to the impact of the merger, statements as to F.N.B.'s, Omega's, or their respective management's beliefs, expectations or opinions, and all other statements in this press release, other than historical facts, are forward-looking statements, as such term is defined in the Securities Exchange Act of 1934, which are intended to be covered by the safe harbors created thereby. Forward-looking statements are subject to risks and uncertainties, are subject to change at any time and may be affected by various factors that may cause actual results to differ materially from the expected or planned results. In addition to the factors discussed above, certain other factors, including without limitation, a significant increase in competitive pressures among financial institutions; changes in the interest rate environment that may reduce interest margins; changes in prepayment speeds, loan sale volumes, charge-offs and loan loss provisions; less favorable than expected general or local economic or political conditions; legislative or regulatory changes that may adversely affect the businesses in which F.N.B. or Omega is engaged; technological issues which may adversely affect F.N.B.'s or Omega's financial operations or customers; changes in the securities markets and other risks detailed from time to time in F.N.B.'s and Omega's filings with the SEC can cause actual results and developments to be materially different from those expressed or implied by such forward-looking statements. F.N.B. and Omega may not be able to complete the proposed merger on the terms summarized above or other acceptable terms, or at all, due to a number of factors, including the failure to obtain approval of their respective shareholders, regulatory approvals or to satisfy other customary closing conditions. F.N.B. and Omega disclaim any intent or obligation to publicly update or revise any forward-looking statements, regardless of whether new information becomes

ADDITIONAL INFORMATION ABOUT THE MERGER

F.N.B. Corporation and Omega Financial Corporation will file a joint proxy statement/prospectus and other relevant documents with the SEC in connection with the merger. The joint proxy statement/prospectus will be mailed to the shareholders of F.N.B. and Omega. SHAREHOLDERS OF F.N.B. AND OMEGA ARE ADVISED TO READ THE JOINT PROXY STATEMENT/PROSPECTUS WHEN IT BECOMES AVAILABLE AND ANY OTHER RELEVANT DOCUMENTS FILED WITH THE SEC, AS WELL AS ANY AMENDMENTS OR SUPPLEMENTS TO THOSE DOCUMENTS, BECAUSE THEY WILL CONTAIN IMPORTANT INFORMATION. The joint proxy statement/prospectus and other relevant materials (when they become available), and any other documents filed by F.N.B. with the SEC, may be obtained free of charge at the SEC's Web site at www.sec.gov. In addition, investors and security holders may obtain free copies of the documents filed with the SEC by F.N.B. Corporation by contacting James Orie, F.N.B. Corporation, One F.N.B. Boulevard, Hermitage, PA 16148, telephone: (724) 983-3317 and by Omega by contacting Daniel Warfel, CFO, Omega Financial Corporation, 366 Walker Drive, P.O. Box 298, State College, PA 16804-0298, telephone: (814) 231-5778. F.N.B. and its directors, executive officers and other members of its management and employees may be deemed to be participants in the solicitation of proxies from its shareholders in connection with the proposed merger. Information concerning such participants' ownership of F.N.B. common stock is set forth in the F.N.B.'s proxy statement/prospectus relating to the merger when it becomes available. Omega and its directors, executive officers and other members of its management and employees may be deemed to be participants in the solicitation of proxies from its shareholders in connection with the proposed merger. Information concerning such participants' ownership of Omega common stock is set forth in the Omega's proxy statement/prospectus relating to the merger when it becomes available. This communication does not constitute an offer of any securities for sale.





- COMPANY PROFILE
- BUSINESS STRATEGY
- FINANCIALS
- INVESTMENT THESIS



COMPANY PROFILE



BACKGROUND

- HEADQUARTERS: HERMITAGE, PA.
- CHARTERED 143 YEARS AGO
- \$6.1 BILLION TOTAL ASSETS
- NYSE: FNB
- \$1.0 BILLION MARKET CAP
- 42.0% INSTITUTIONAL OWNERSHIP
- 6.7% INSIDER & EMPLOYEE OWNERSHIP
- 10 YEAR TOTAL SHAREHOLDER RETURN:





BOARD LEADERSHIP

- ELEVEN INDEPENDENT DIRECTORS
- FIVE FORMER FINANCIAL SERVICES EXECUTIVES
- THREE INVOLVED AS FINANCIAL SERVICES INVESTORS
- MONTHLY BOARD MEETINGS



EXPERIENCED MANAGEMENT

			BANKING
<u>NAME</u>	<u>POSITION</u>	<u>AGE</u>	EXPERIENCE
STEPHEN GURGOVITS	PRES. & CEO	64	46
BRIAN LILLY	CFO	49	28
GARY ROBERTS	BANK CEO	58	41
GARY GUERRIERI	CHIEF CREDIT	47	22

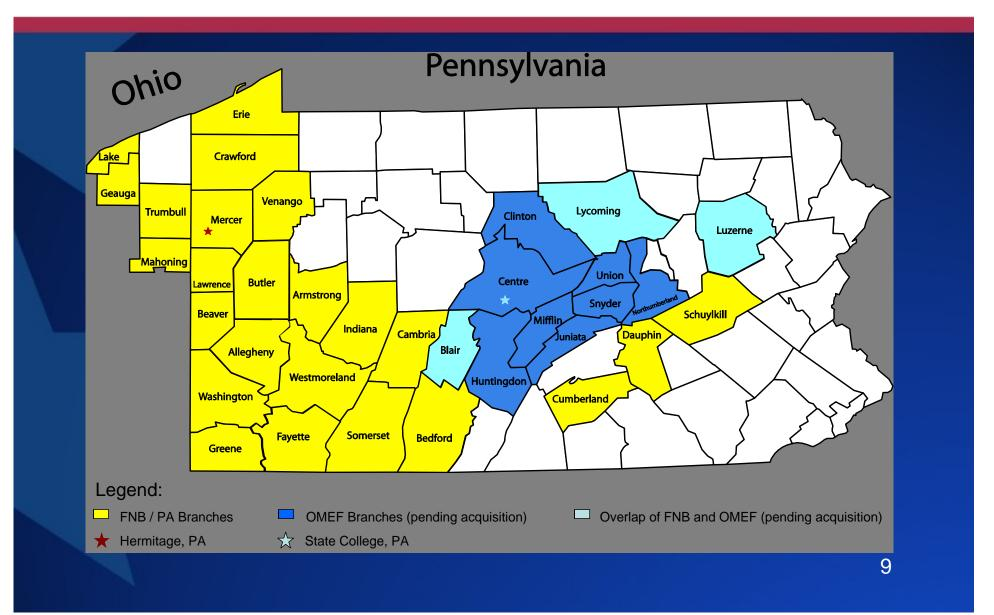


BUSINESS LINES

BANKING WEALTH MANAGEMENT INSURANCE CONSUMER FINANCE MERCHANT BANKING

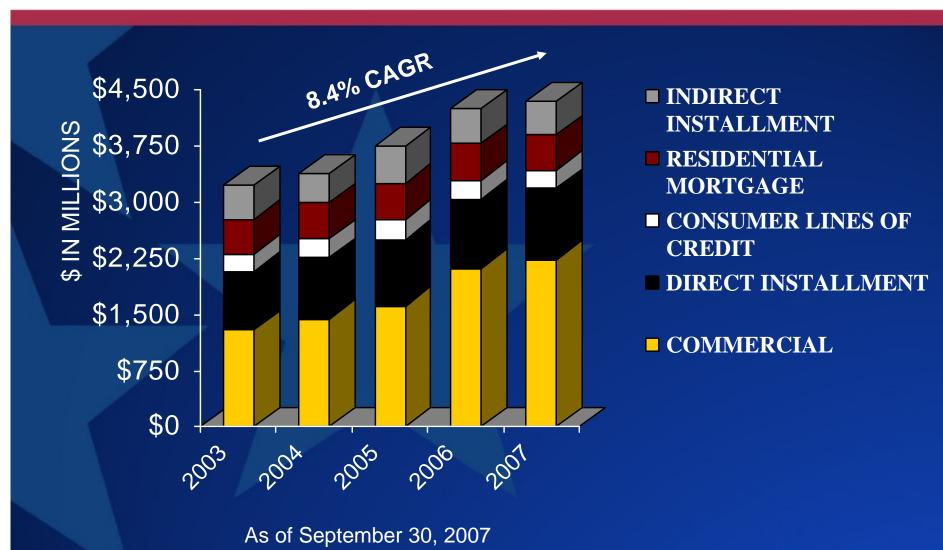


BANKING FOOTPRINT





LOAN MIX





LOAN PRODUCTION OFFICES

- CONCENTRATE ON COMMERCIAL CUSTOMERS
- KNOW THE MARKETS WELL
- EXPERIENCED
 MANAGEMENT TEAM
- MAINTAIN COMPANY'S STRICT CREDIT DISCIPLINE





PROFILE OF FLORIDA LPOs

TOTAL COMMITMENTS

\$331 MILLION

TOTAL OUTSTANDINGS

\$253 MILLION

- 6% OF F.N.B. CORPORATION'S LOANS
- 60% WEIGHTED AVERAGE LOAN TO VALUE; MANY WITH PERSONAL GUARANTEES
- BALANCES BY LOAN TYPE:

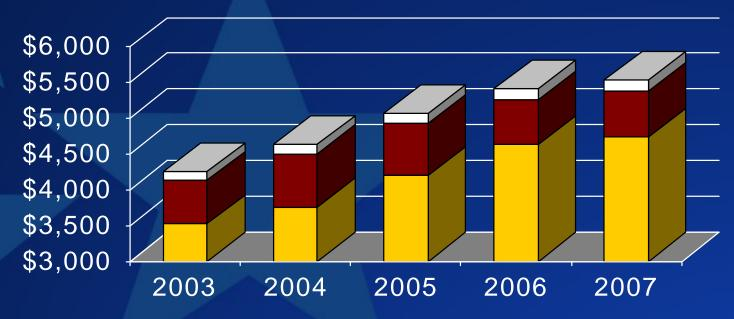
<u>GS</u>

 FOCUSING ON COMMERCIAL REAL ESTATE LOANS GOING FORWARD



INCREASING DEPOSIT FUNDING





- DEPOSITS & CUSTOMER TREASURY MANAGEMENT
- TOTAL BORROWINGS
- TRUST PREFERRED

As of September 30, 2007



WEALTH MANAGEMENT

FIRST NATIONAL TRUST COMPANY

- OVER 70 YEARS MANAGING WEALTH
- \$1.8 BILLION UNDER MANAGEMENT

RETAIL INVESTMENTS

- DISCOUNT BROKERAGE
- ANNUITIES
- MUTUAL FUNDS

STRONG PERFORMANCE

• STAND ALONE ROE 52.2%, YTD





INSURANCE

- PROPERTY, CASUALTY AND EMPLOYEE BENEFITS
- 7 OFFICES
- 75% COMMERCIAL, ACTIVELY PROVIDES CLIENTS WITH INSURANCE AND RISK MANAGEMENT SERVICES
- REVENUE 3 YEAR CAGR OF 17%



CONSUMER FINANCE

- REGENCY FINANCE CO.
- 80 YRS. CONSUMER LENDING

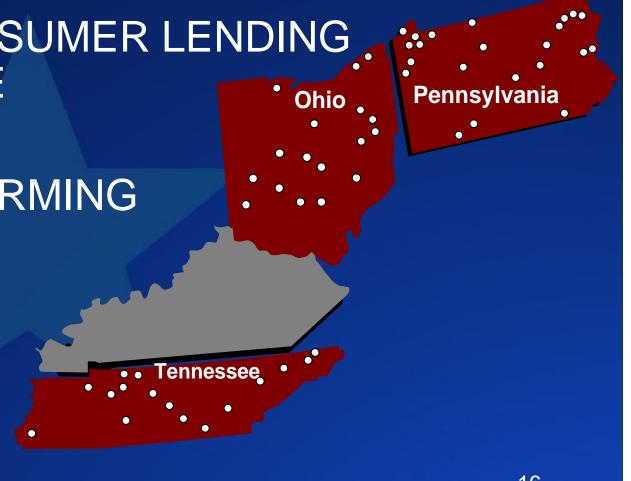
EXPERIENCE

- 55 OFFICES
- HIGH PERFORMING

AFFILIATE:

- ✓ 3.5% ROA
- ✓ 37.1% ROE

As of September 30, 2007






MERCHANT BANKING

F.N.B. CAPITAL CORP.

- STARTED FOURTH QUARTER 2005
- COMMERCIAL FINANCE, CAPITAL INVESTMENT
- MET 2006 TARGET
- 2007 TARGET OF \$6 MILLION





BUSINESS STRATEGY



STRATEGY

- 1. MANAGE TRADITIONAL FOOTPRINT FOR PROFITABILITY AND CAPITAL EFFICIENCY
- 2. UNDERTAKE SENSIBLE GROWTH OPPORTUNITIES
- 3. RETURN EXCESS CAPITAL TO SHAREHOLDERS



OPPORTUNISTIC EXPANSION

SUPPLEMENT MODEST GROWTH

FILL-IN ACQUISITIONS

- ✓ PITTSBURGH MSA
- ✓ EAST / CENTRAL PENNSYLVANIA
- ✓ ACCRETIVE TO EARNINGS & CAPITAL

LOAN PRODUCTION OFFICES IN FLORIDA



OMEGA FINANCIAL: COMPELLING TRANSACTION

Strengthens Position in Pennsylvania

- ✓ LOGICAL EXTENSION OF CURRENT FOOTPRINT, IMPROVING MARKET REACH AND PENETRATION
- ✓ PROVIDES TOP 5 PRESENCE IN SEVEN OF OMEGA'S TOP TEN MSAS.
- ✓ STRONG #1 POSITION IN ATTRACTIVE STATE COLLEGE MSA
- ✓ CONSISTENT WITH FNB STRATEGIC PLAN

Complementary Business Mix

- ✓ DIVERSIFIED REVENUE STREAM WITH FEE INCOME TOTALING 32% OF REVENUE
- ✓ ATTRACTIVE TRUST, BROKERAGE, INSURANCE AND EQUIPMENT LEASING BUSINESSES

Low Execution Risk

- ✓ SIMILAR MARKETS AND BUSINESSES
- ✓ FAIR AND BALANCED TRANSACTION PRICING ALLOWING FOR CONSERVATIVE ASSUMPTIONS
- ✓ EXPERIENCED MANAGEMENT TEAM FOCUSED ON EXECUTION

Financially Attractive

- ✓ ACCRETIVE TO CASH EPS IN FIRST FULL YEAR
- ✓ IMMEDIATELY ACCRETIVE TO TANGIBLE COMMON EQUITY RATIO AND TANGIBLE BOOK VALUE PER SHARE
- ✓ OPERATING EFFICIENCIES TO BE REALIZED
- ✓ OPPORTUNITY FOR FUTURE REVENUE SYNERGIES
- ✓ ADDS SCALE WHILE IMPROVING STRATEGIC FLEXIBILITY
 - CREATES FRANCHISE WITH \$1.3 BILLION MARKET CAPITALIZATION, \$8.0 BILLION IN ASSETS AND \$5.8 BILLION IN DEPOSITS



FINANCIALS



THIRD QUARTER YEAR-OVER-YEAR RESULTS

	SMALL CAP SUMMARY ⁽¹⁾	F.N.B. CORPORATION
EPS COMPARED TO FIRSTCALL ESTIMATES:	72 of 118 <u>Missed</u>	<u>In-line</u>
EARNINGS PER SHARE:	<u>Decreased</u> 7%	<u>Comparable</u>
NET INTEREST MARGIN:	Narrowed 12 bps	<u>Maintained</u>
NPA RATIO:	Worsened 21 bps	<u>Improved</u> 12 bps

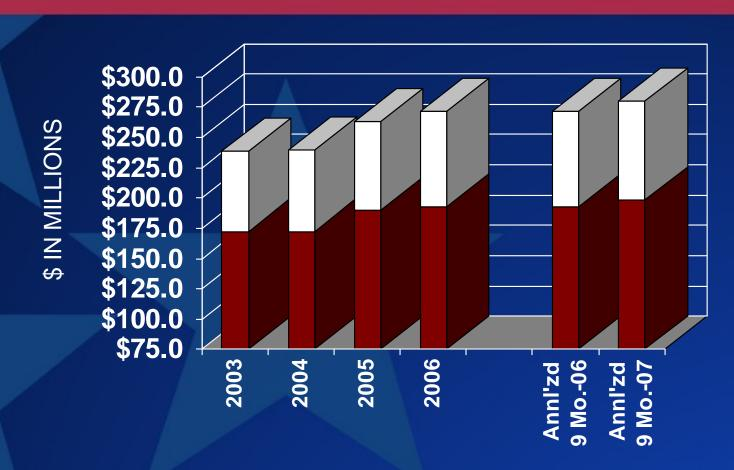


HIGH PERFORMING RESULTS

CORE PERFORMANCE MEASURES	FNB <u>YTD-07</u>	Regional Peers <u>YTD-07</u>
RETURN ON TANGIBLE EQUITY	26.1%	17.7%
RETURN ON TANGIBLE ASSETS	1.24%	1.21%
RETURN ON EQUITY	12.8%	11.0%
RETURN ON ASSETS	1.14%	1.06%
EFFICIENCY	58.1%	60.7%



GROWTH IN REVENUE



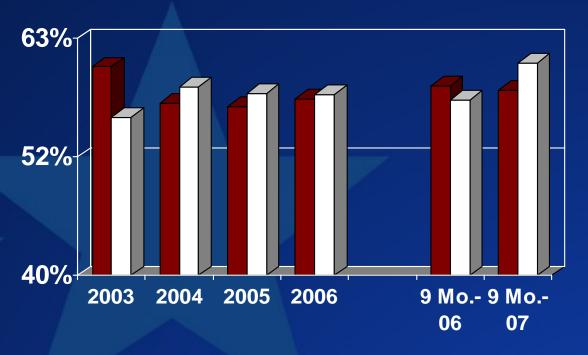
■ Net Int Inc. (FTE) ■ Noninterest Revenue

See Appendix for Reconciliation of FNB's Core Revenue



EFFICIENCY RATIO

EFFICIENCY IS SUPERIOR TO REGIONAL PEER GROUP



■ FNB ■ Regional Peers



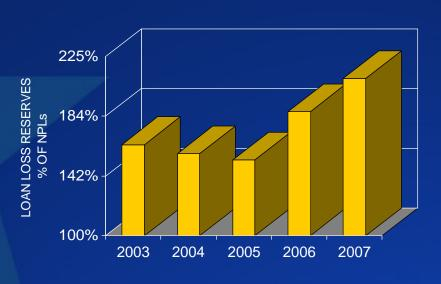
LOW RISK PROFILE

REDUCED NET CHARGE-OFFS

0.65% 0.55% 0.45% 0.35% 0.25% 0.05% 2003 2004 2005 2006 2007

■ Bank ■ Regency

STRONG LEVEL OF RESERVES



As of September 30, 2007



LOW RISK PROFILE





WELL CAPITALIZED





VALUE CREATION TARGETS

EPS GROWTH

5-6%

DIVIDEND YIELD
PAYOUT RATIO 65-75%

4-6%

= SHAREHOLDER RETURN 9-12%

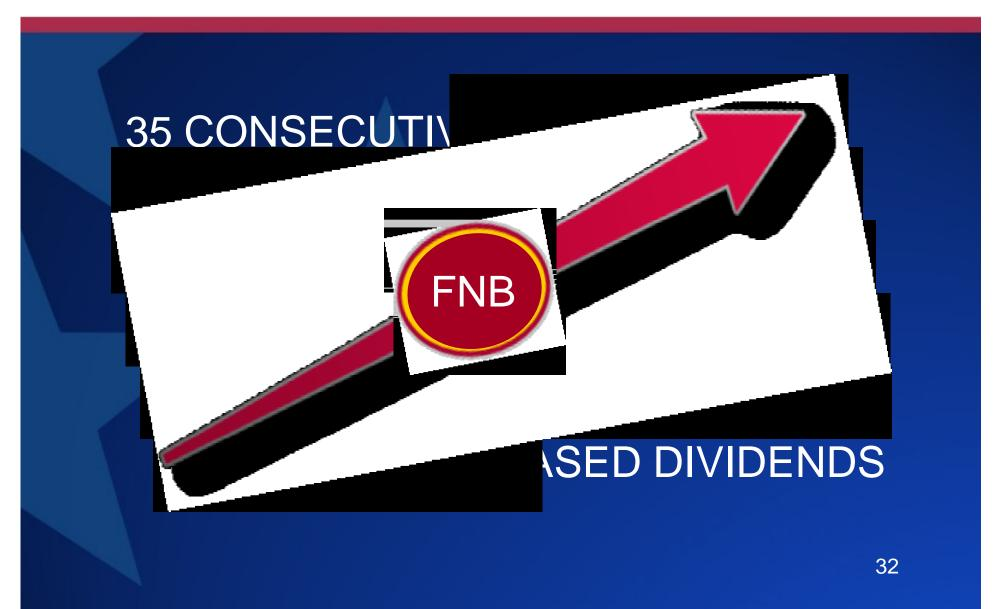


FAVORABLE COMPARISON

	One-Year Price Return	Annual Dividend Yield	Total Return to Shareholders
F.N.B. Corporation	(7.8%)	5.9%	(1.9%)
Regional Peers (12)	(21.6%)	5.0%	(16.6%)
National Peers (60)	(18.3%)	3.0%	(15.3%)



SHAREHOLDER DIVIDENDS





INVESTMENT THESIS



CREATING VALUE

- EXPERIENCED LEADERSHIP
- DIVERSE REVENUE SOURCES
- HIGH PERFORMING RESULTS
- LOW RISK PROFILE
- SENSIBLE EXPANSION STRATEGY
- SUSTAINABLE, HIGH CASH
 DIVIDEND PAYOUT



THANK YOU



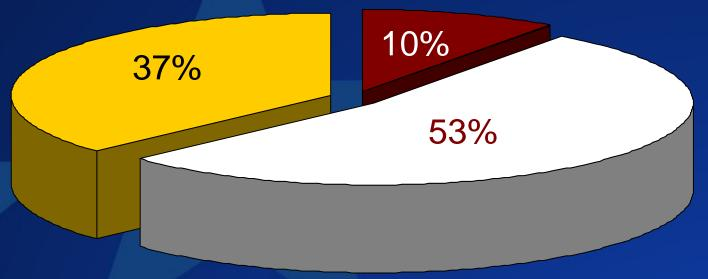


APPENDIX



REGENCY FINANCE LOAN PORTFOLIO





■ SALES FINANCE ■ DIRECT LOANS ■ REAL ESTATE

As of September 30, 2007



NON-GAAP RECONCILIATION (DOLLARS IN THOUSANDS)

Core operating earnings reflect net income adjusted to exclude the after-tax effect of certain charges and gains that management does not expect to recur. Management believes that core earnings assist the investor in understanding the impact of non-core adjustments on reported results. These non-GAAP measures should not be considered a substitute for GAAP basis measures and results.

	Nine Months Ended 30-Sep-07		
Core Operating Earnings Reconciliation		, ουρ-σι	
Net Income as Reported	\$	52,616	
Adjustments: Non-accrual Interest (Inc) Exp Loss on Sale of Property Tax Reserve Reversal Tax (Benefit) Exp After-tax Adjustments		(757) 475 99 (890) (1,073)	
Core Operating Earnings	\$	51,543	



NON-GAAP RECONCILIATION (DOLLARS IN THOUSANDS)

Core operating earnings reflect net income adjusted to exclude the after-tax effect of certain charges and gains that management does not expect to recur. Management believes that core earnings assist the investor in understanding the impact of non-core adjustments on reported results. These non-GAAP measures should not be considered a substitute for GAAP basis measures and results.

	Nine Months Ended 30-Sep-07		
Core Operating Earnings	\$	51,543	
Key Ratios			
Average Equity		539,366	
Core Return on Equity		12.8%	
Average Tangible Equity		274 005	
Average Tangible Equity Amortization on Intangibles, net of tax		274,905 2,148	
Core Return on Tangible Equity		26.1%	
Average Assets		6,037,115	
Core Return on Assets		1.14%	
Average Tangible Assets		5,772,654	
Amortization on Intangibles, net of tax		2,148	
Core Return on Average Tangible Assets		1.24%	



NON-GAAP RECONCILIATION (DOLLARS IN THOUSANDS)

Core revenue reflects net interest income, on a tax-equivalent basis, and non-interest income, each of which is adjusted to exclude the effect of certain gains and losses that management does not expect to recur. Management believes that core revenue assists the investor in understanding the impact of non-core adjustments on reported results. These non-GAAP measures should not be considered a substitute for GAAP basis measures and results.

	Full Year Ended December 31,		Nine Months Ended September 30,			
	2003	2004	2005	2006	2006	2007
Net Interest Income (FTE), as reported Non-accrual Interest (Inc) Exp	\$ 172,505 \$ -	172,493 \$ -	190,163	-	\$ 143,777 \$ -	(757)
Net Interest Income (FTE), excluding non-recurring items	172,505	172,493	190,163	192,771	143,777	148,126
Non-interet Income, as reported Adjustments, pre-tax	68,155	78,141	57,808	79,275	59,980	60,973
Gain on Sale of Branches		(4,135)				
Sun Bancorp Servicing Early Termination Fee		(3,955)				
Gain on Sun Bancorp Stock		(2,189)				
Sun Bancorp Equity Earnings	(1,091)	(490)				
Infinitech	(1,394)	(912)				
SOP 03-3 Loan Recovery				(894)	(894)	
Loss on Sale of Securities		1,020	15,260			
Loss on Sale of Property						475
Non-interest Income, excluding non-recurring items	65,670	67,480	73,068	78,381	59,086	61,448
Total Revenue, excluding non-recurring items	\$ 238,175 \$	239,973 \$	263,231	\$ 271,152	\$ 202,863 \$	209,574



REGIONAL PEER GROUP

Company	<u>Tkr</u>	<u>State</u>
Citizens Republic Bancorp, Inc.	CRBC	MI
First Commonwealth Financial Corporation	FCF	PA
First Financial Bancorp.	FFBC	ОН
FirstMerit Corporation	FMER	ОН
Fulton Financial Corporation	FULT	PA
Harleysville National Corporation	HNBC	PA
National Pennsylvania Banc.	NPBC	PA
Park National Corporation	PRK	ОН
S&T Bancorp, Inc.	STBA	PA
Susquehanna Bancshares, Inc.	SUSQ	PA
United Bankshares, Inc.	UBSI	WV
WesBanco, Inc.	WSBC	WV